







Protect•IR®

Multispectrum IR Flame Detector

X3301

## **DESCRIPTION**



The Protect·IR® Multispectrum IR Flame Detector is the future generation detector for performance and technology. The detector utilizes multipatented\* signal processing algorithms supported by an embedded 32-bit microprocessor to provide continuous protection in the presence of false alarm sources and environments with infrared radiation present. It is suitable for indoor and

outdoor applications that require the highest level of false alarm rejection and fire detection performance. The detector is available in aluminum or 316 stainless steel for installation in the harshest environments. The Protect•IR has a detection range to n-Heptane of 210 feet, and a solid cone of vision for methane. The detector features standard fire alarm, fault and auxiliary relays, with an isolated 4 to 20 mA output model available.

The X3301 provides superior performance in applications that are at the extremes, and where background infrared radiation is a normal condition:

- Hangars
- Offshore production platforms
- Offshore production ships
- Refineries
- Production facilities
- Loading racks
- Compressor stations
- Turbine enclosures
- Airport water curtains.
- \*X3301 technology advancements are covered under the following U.S. Patents: 5,995,008, 5,804,825 and 5,850,182.

## **FEATURES AND BENEFITS**

## Protect•ir TECHNOLOGY FEATURES

- FM 3260 (2000).
- · EN 54-10 Certified (VdS).
- ATEX Directive compliant.
- Certified performance to multiple fuel types.
- · EQP models available.
- Extended detection range.
- · New standard set for cone of vision.
- · Maximum false alarm rejection.
- Reliable flame detection with modulated IR background.
- Microprocessor controlled heated optics.
- Calibrated automatic optical check for each sensor eliminates need for testing with external test lamp.
- · RFI and EMC Directive compliant.
- Event logging with time and date stamp.
- · International certifications.
- Integral wiring compartment for ease of installation.
- Solar resistance.

## **BENEFITS**

- · Single detector for multiple fuels.
- · Low cost of coverage.
- · Ability to detect smaller fires earlier.
- · Solid cone of vision to 100 feet for methane.
- Better detection zoning capability.
- · Best combination of flame detection and false alarm rejection.
- · Low maintenance costs.
- · Reliable fault diagnostics.
- Suitable for heavy industrial applications.
- Explosion/flame proof or increased safety installations (EEx de) in hazardous locations.
- · Easily retrofitted.

# **SPECIFICATIONS**

**Operating Voltage** 24 vdc. Operating range is 18 to 32 vdc.

**Power Consumption** 4 watts minimum (without heater), 17 watts at 32 vdc

with EOL resistor installed and heater on maximum.

Relays Contacts rated 5 amperes at 30 vdc.

> - Form C (NO and NC contacts) Fire Alarm:

> > normally de-energized latching/non-latching.

Fault: Form A (NO contacts)

normally energized

latching/non-latching.

- Form C (NO and NC contacts) Auxiliary:

- normally energized/de-energized

latching/non-latching.

**Current Output** 4-20 mA, with a maximum loop resistance of 500

(Optional) ohms from 18-19.9 vdc, 600 ohms from 20-32 vdc.

**Temperature Range** -40°F to +167°F (-40°C to +75°C). Operating:

-67°F to +185°F (-55°C to +85°C). Storage:

Hazardous location ratings from -55°C to +125°C

available on flameproof model.

**Humidity Range** 0 to 95% relative humidity, can withstand 100%

condensing humidity for short periods of time.

Distance | Assessed Decisions

## **Response Characteristics**

	Fuel	Size	Distance Ft (m)	Average Response Time (seconds)
Very High Sensitivity	n-Heptane	1 x 1 foot (0.1 m <sup>2</sup> )	210 (64)*	10
	n-Heptane**	1 x 1 foot (0.1 m <sup>2</sup> )	210 (64)*	6
	n-Heptane	1 x 1 foot (0.1 m <sup>2</sup> )	100 (30)	3
	Diesel**	1 x 1 foot (0.1 m <sup>2</sup> )	150 (46)*	13
	Methanol	1 x 1 foot (0.1 m <sup>2</sup> )	150 (46)*	18
	Methanol**	1 x 1 foot (0.1 m <sup>2</sup> )	150 (46)*	7
	Methane	30 inch plume (0.8 m)	100 (30)	2
	JP-5**	1 x 1 foot (0.1 m <sup>2</sup> )	150 (46)*	2
	JP-5**	2 x 2 foot (0.4 m <sup>2</sup> )	210 (64)*	3
	JP-5**	2 x 2 foot (0.4 m <sup>2</sup> )	100 (30)	2
	Office Paper 0.5 lb.	19 x 19 x 8 inches	100 (30)	4
		(.05 m³) 18 x 36 inches	100 (20)	7
	Corrugated Panel	(0.4 m <sup>2</sup> )	100 (30)	7
Medium Sensitivity	n-Heptane	1 x 1 foot (0.1 m <sup>2</sup> )	100 (30)	11
	n-Heptane	1 x 1 foot (0.1 m <sup>2</sup> )	50 (15)	2
	Diesel**	1 x 1 foot (0.1 m <sup>2</sup> )	70 (21)	4
	Methanol	1 x 1 foot (0.1 m <sup>2</sup> )	70 (21)	9
	Methane	30 inch plume (0.8 m)	65 (20)	2.5
	Methane	30 inch plume (0.8 m)	55 (17)	2
	JP-5**	2 x 2 foot (0.4 m <sup>2</sup> )	100 (30)	2
	Office Paper 0.5 lb.	19 x 19 x 8 inches (.05 m <sup>3</sup> )	50 (15)	5
	Corrugated Panel	18 x 36 inches (0.4 m <sup>2</sup> )	50 (15)	1

- Outdoor test condition
- 10 second pre-burn from ignition.

Wiring 14 AWG (2.08 mm<sup>2</sup>) or 16 AWG (1.31 mm<sup>2</sup>)

shielded cable is recommended.

**Enclosure Material** Copper-free aluminum or 316 stainless steel.

**Conduit Entry Size** 3/4 inch NPT or 25 mm.

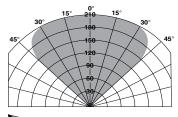
Warranty 5 years.


**Shipping Weight** Aluminum: 6 pounds (2.7 kg).(Approximate) Stainless Steel: 10 pounds (4.5 kg).

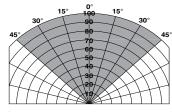
Field of View 90° horizontal by 75° vertical, at a minimum of 70%

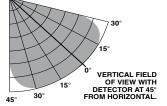
of the on-axis detection distance.

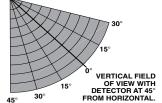
Field of View at Indicated Distance in Feet for n-Heptane











## Certification







Class I, Div. 1, Groups B, C & D; Class II, Div. 1, Groups E, F, & G; Class I, Div. 2, Groups A, B, C & D (T3C); Class II, Div. 2, Groups F & G (T3C); Class III.

NEMA/Type 4X.

#### **IECEx**

Certificate of Conformity IECEx ULD 06.0017X Ex d IIC T6 or Ex de IIC T6 T6  $(T_{amb} = -55^{\circ}C \text{ to } +60^{\circ}C)$ .





IEC 61508: 2000 Certified SIL 2 Capable. Applies to specific models - refer to the SIL 2 Certified X3301 manual (95-8582).





Increased Safety Model 0539 1 I 2 GD EEx de IIC T5-T6 DEMKO 01 ATEX 130204 T6 (Tamb =  $-55^{\circ}$ C to  $+60^{\circ}$ C). T5 (Tamb =  $-55^{\circ}$ C to  $+75^{\circ}$ C).

Flameproof Model 0539 🐼 II 2 GD EEx d IIC T4-T6 **DEMKO 01 ATEX 130204** T6 (Tamb =  $-55^{\circ}$ C to  $+60^{\circ}$ C).

T5 (Tamb =  $-55^{\circ}$ C to  $+75^{\circ}$ C). T4 (Tamb =  $-55^{\circ}$ C to  $+125^{\circ}$ C).

IP66.

IP66.



## **Detector Electronics Corporation**

6901 West 110th Street • Minneapolis, Minnesota 55438 USA

Operator: (952) 941-5665 or (800) 765-FIRE

Customer Service: (952) 946-6491 • Fax (952) 829-8750 http://www.det-tronics.com • E-mail: detronics@detronics.com